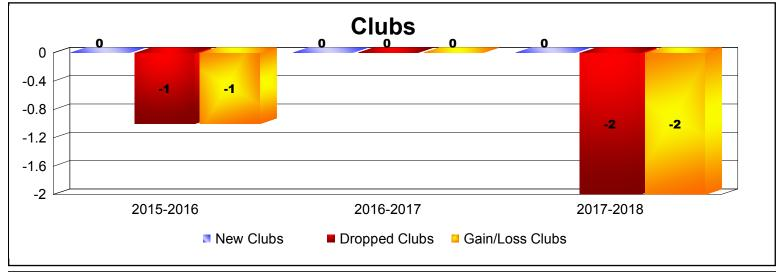
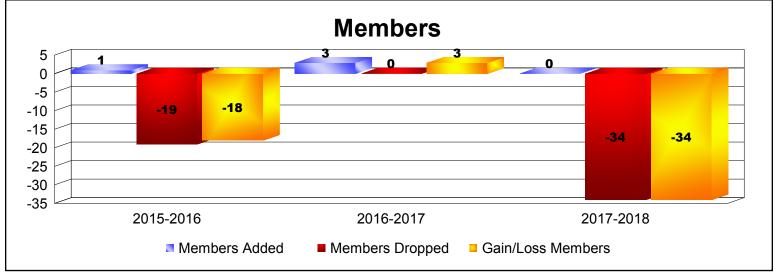
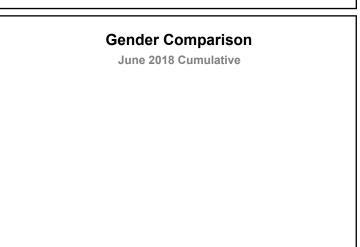
Disbanded DistrictsAs of June 2018 Cumulative

| Year | New Clubs | Dropped Clubs | Gain/ Loss Clubs | New Members | Charter Members | Reinstate Members | Transfer Members | Total Member Added | Total Members Dropped | Gain/ Loss Members |
|-----------|--------------|------------------|------------------------|----------------|--------------------|----------------------|---------------------|--------------------------|-----------------------------|--------------------------|
| 2015-2016 | 0 | -1 | -1 | 1 | 0 | 0 | 0 | 1 | -19 | -18 |
| 2016-2017 | 0 | 0 | 0 | 3 | 0 | 0 | 0 | 3 | 0 | 3 |
| 2017-2018 | 0 | -2 | -2 | 0 | 0 | 0 | 0 | 0 | -34 | -34 |
| Average | 0 | -1 | -1 | 1 | 0 | 0 | 0 | 1 | -18 | -16 |









MBR0065 Page 1 of 1 1/6/2020 4:31:38AM